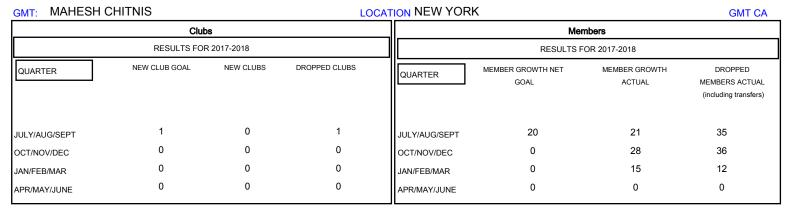
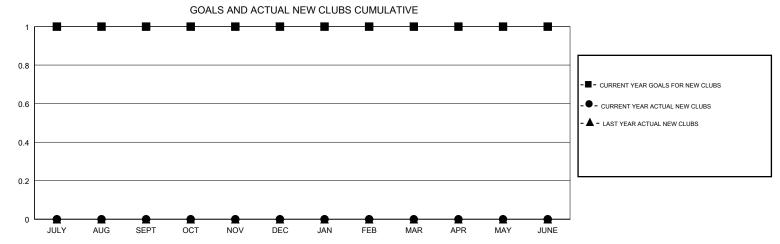


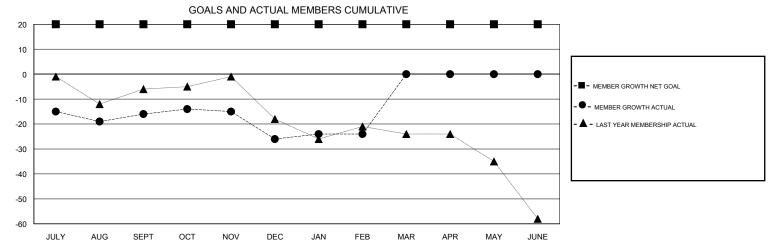
MONTHLY MEMBERSHIP PROGRESS REPORT

District 20 O

Results as of: 02/28/2018







DROPPED CLUBS: 1 DROPPED MEMBERS		26 CLUBS OF 54 ADDED 1 OR MORE NEW MEMBERS	GENDER DISTRIBUTION MALE 945 (63.64%) FEMALE 540 (36.36%) Women Percentage Fiscal Year Goal: 40%	
DECEASED	19	CLICK HERE FOR CUMULATIVE MEMBERSHIP DATA	TOTAL FAMILY UNIT MEMBERS	382
CLUB CANCELLED OTHER	0 64		FAMILY MEMBERS PAYING HALF	201
TOTAL	83		1	